

# California Community Colleges: Salary Surfer

Patrick Perry

Executive Vice Chancellor, California Community Colleges Chancellor's Office






#### **CCC System**

- 113 campuses, 2.5 million students
- Student Success Initiative underway
  - Registration priority to those who have chosen a major by start of second year
- Education Planning Tools Initiative
- Lets provide students with salary/wage information as a part of degree planning process

#### Wage Data: How Did We Get This?

- The CCC system passed a bill that makes our segment office an authorized repository of EDD wage data
- We send them SSN's
- They send us quarterly wage records with industry (NAICS) code of employer



#### The Methodology

- Take all award recipients across 5 years
  - This increases the number of reportable programs
- Remove those still enrolled or transferred
  - You don't want to count wages of students still in school
  - Shows wage outcomes of "terminal" CC awards
- Match with State EDD wage records

#### The Methodology

- Slice median wage by Program and Award
   Type at -2, +2, +5 years before/after award
  - Use median, not average!
- If n=10 wages exist, show it
- All figures adjusted to current year CPI


## Data Caveats/Limitations

- Excludes military, federal government, selfemployed, out of state and unemployed
- No way of determining part time or full time wages. Hours worked not in the EDDUI data.
- Only students with SSNs counted.
- For the most part...people stay in CA.
- You cannot imply an unemployment rate from this (unmatched does not mean unemployed)

#### Wage Data

- This data gave us:
  - Salaries by degree
  - Salary growth over time by degree
  - Employment by industry (snapshot)
  - Movement from/to various industries (over time)
  - Types of employers that employ certain degrees
  - Regional differences in wage for same degree

## salarysurfer.cccco.edu



As students and their families make important decisions about investing their time and money in pursuing a college education, the California Community Colleges Chancellor's Office is making available for the first time comparative information about the earnings of recent graduates who received an award in a specific program area at California community colleges.

The Salary Surfer uses the aggregated earnings of graduates from a five year period to provide an estimate on the potential wages to be earned two years and five years after receiving a certificate or degree in certain disciplines. This tool also provides information on which colleges offer programs in those specific disciplines. The





Health	▼	1
IOUILII		

Display only programs with wage data

#### Health

Instructional programs that study the theories and techniques for the restoration or preservation of mental and physical health through the use of drugs, surgical procedures, manipulations, or other curative or remedial methods.

			Median Annual Salary		
	Curriculum	Award Type	2 Years Before	2 Years After	5 Years After
# /	Administrative Medical Assisting	Certificate	\$20,981	\$29,498	\$29,698
<b>±</b> (	Cardiovascular Technician	Degree	\$12,298	\$62,211	\$71,841
<b>±</b> (	Cardiovascular Technician	Certificate	\$14,566	\$56,925	\$66,747
<b>±</b> (	Clinical Medical Assisting	Degree	\$5,312	\$23,636	N/A
<b>+</b> (	Clinical Medical Assisting	Certificate	\$5,946	\$26,225	\$34,374
+	Dental Assistant	Degree	\$12,310	\$25,824	\$33,178
+	Dental Assistant	Certificate	\$12,114	\$26,441	\$29,514
<b></b>	Dental Hygienist	Degree	\$16,130	\$63,750	\$62,507
+	Dental Hygienist	Certificate	\$17,885	\$68,856	\$46,585
+	Dental Laboratory Technician	Certificate	\$16,200	\$20,665	\$13,454
<b>±</b>	Diagnostic Medical Sonography	Degree	\$34,395	\$76,038	\$85,319
+	Diagnostic Medical Sonography	Certificate	\$30,019	\$62,572	\$76,604
<b>+</b>	Health Information Coding	Certificate	\$34,187	\$48,226	\$56,095
+	Health Information Technology	Degree	\$24,989	\$44,251	\$57,057
+	Health Information Technology	Certificate	\$31,965	\$46,789	\$58,568
+	Health Professions, Transfer Core Curriculum	Degree	\$14,688	\$13,139	\$59,053







Health	•	Display only programs with wage date	ata
Toditi		- Display only programs man mage at	

#### Health

Instructional programs that study the theories and techniques for the restoration or preservation of mental and physical health through the use of drugs, surgical procedures, manipulations, or other curative or remedial methods.

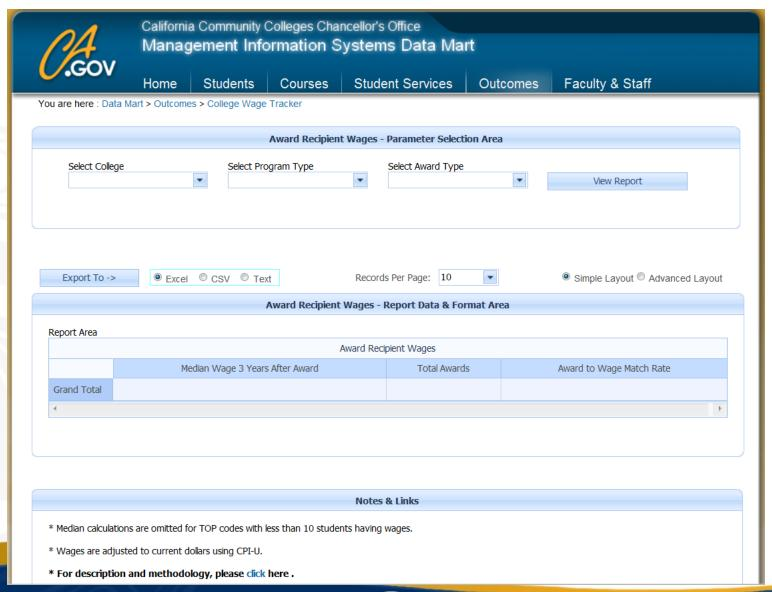
			Median Annual Salary		
Curriculum		Award Type	2 Years Before	2 Years After	5 Years After
Administrative Me	dical Assisting	Certificate	\$20,981	\$29,498	\$29,698
⊕ Cardiovascular Te	chnician	Degree	\$12,298	\$62,211	\$71,841
Cardiovascular Ter	chnician	Certificate	\$14,566	\$56,925	\$66,747
Clinical Medical As	sisting	Degree	\$5,312	\$23,636	N/A
Clinical Medical As	sisting	Certificate	\$5,946	\$26,225	\$34,374
Dental Assistant		Degree	\$12,310	\$25,824	\$33,178
Dental Assistant		Certificate	\$12,114	\$26,441	\$29,514
☐ Dental Hygienist		Degree	\$16,130	\$63,750	\$62,507

College	Program Title	Program Type
Cabrillo College	Dental Hygiene	Degree
Cerritos College	Dental Hygienist	Degree
Cypress College	Dental Hygiene	Degree
Diablo Valley College	Dental Hygiene	Degree
Foothill College	Dental Hygiene	Degree
Fresno City College	Dental Hygiene	Degree

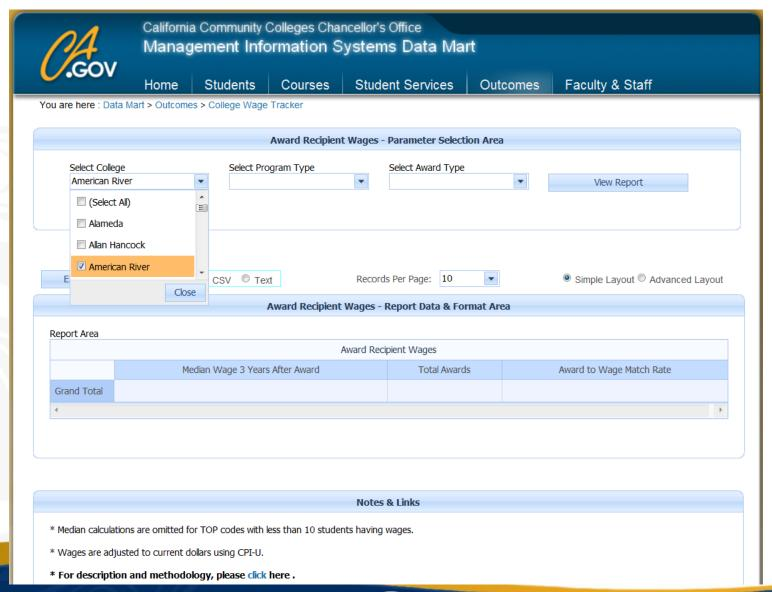


### By College

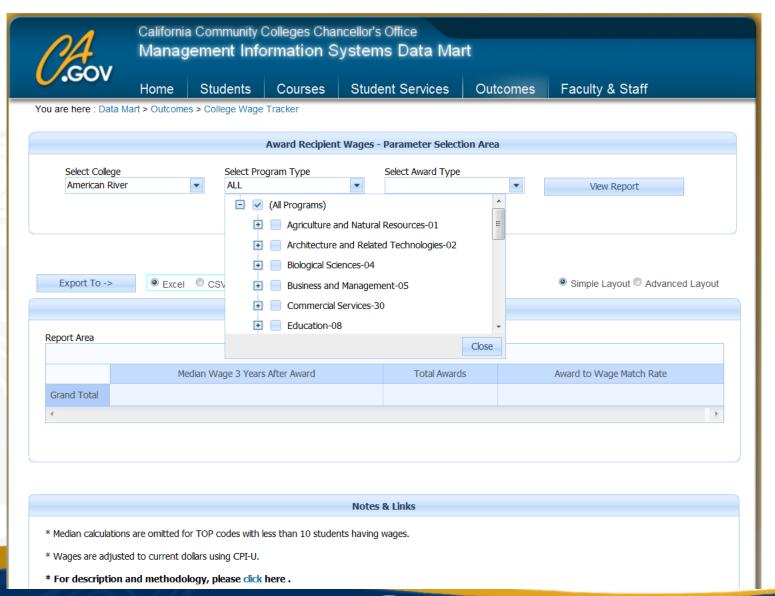
- Individual campus degree/wage outcomes are located on our Data Mart (datamart.cccco.edu)
- Aggregates across 8 years of graduates vs. 5
  - When you cut by campus, n= start to get small because some programs produce only a handful of graduates a year
- Shows outcomes only at +3 years
- Select one college, all degrees



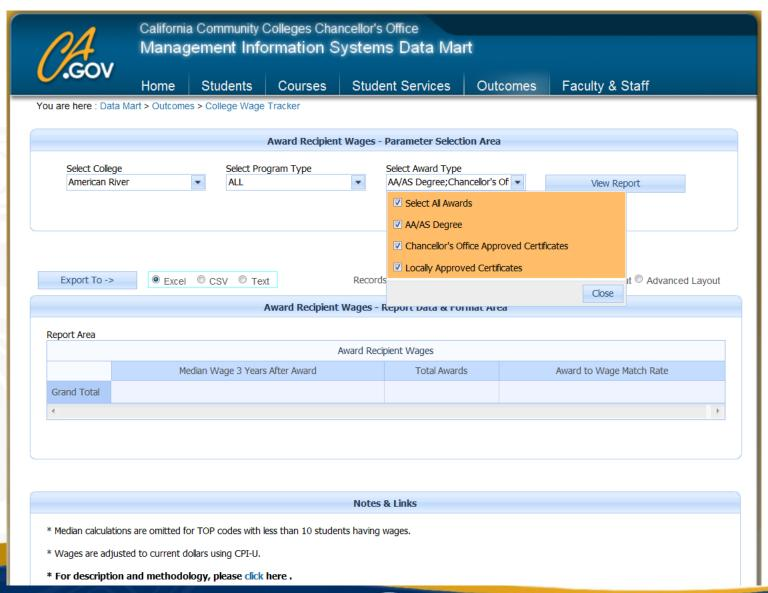












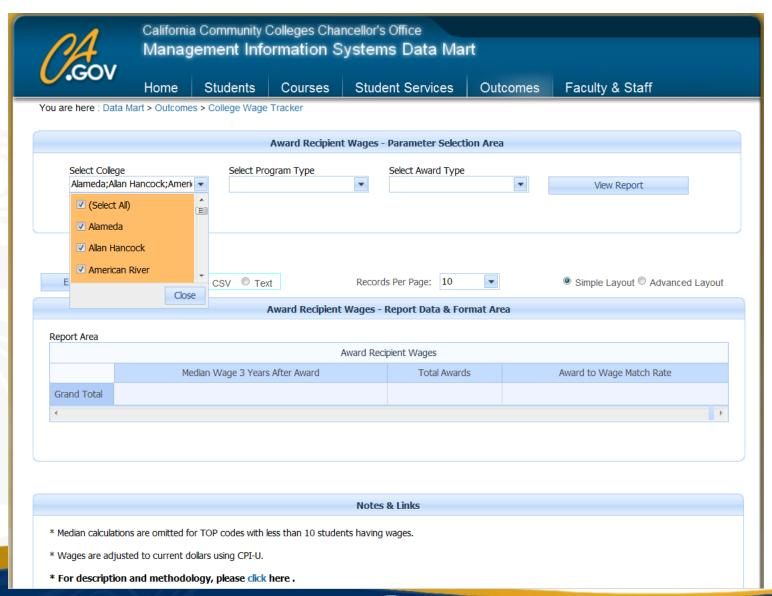


	es - Report Data & Format Area					
port Area	Recipient Wages					
	recupient wages					
age 1 of 2 (61 items) 1 2 >						
Award Year 2000-2001 - 2007-2008						
	Median Wage 3 Years After Award	Total Awards	Award to Wage Match Rat			
American River						
☐ Accounting-050200						
AA/AS Degree Recipient	\$34,914	69	83			
Chancellor's Office Approved Certificates Recipient	\$34,864	25	72			
☐ Alcohol and Controlled Substances-210440						
AA/AS Degree Recipient	\$24,132	23	70			
Chancellor's Office Approved Certificates Recipient	\$26,428	40	75			
☐ Automotive Technology-094800						
AA/AS Degree Recipient	\$36,100	14	79			
☐ Biological and Physical Sciences (and Mathematics)-490200						
AA/AS Degree Recipient	\$49,851	104	82			
☐ Business and Commerce, General-050100						
AA/AS Degree Recipient	\$29,360	77	71			
☐ Business Management-050600						
AA/AS Degree Recipient	\$41,295	14	79			
☐ Carpentry-095210						
Chancellor's Office Approved Certificates Recipient	\$20,282	25	64			
☐ Child Development/Early Care and Education-130500						
AA/AS Degree Recipient	\$20,790	66	67			
Chancellor's Office Approved Certificates Recipient	\$25,244	27	56 9			
Locally Approved Certificates Recipient	\$20,243	73	53 (			
☐ Drafting Technology-095300						
AA/AS Degree Recipient	\$36,749	13	85			
☐ Drywall and Insulation-095280						

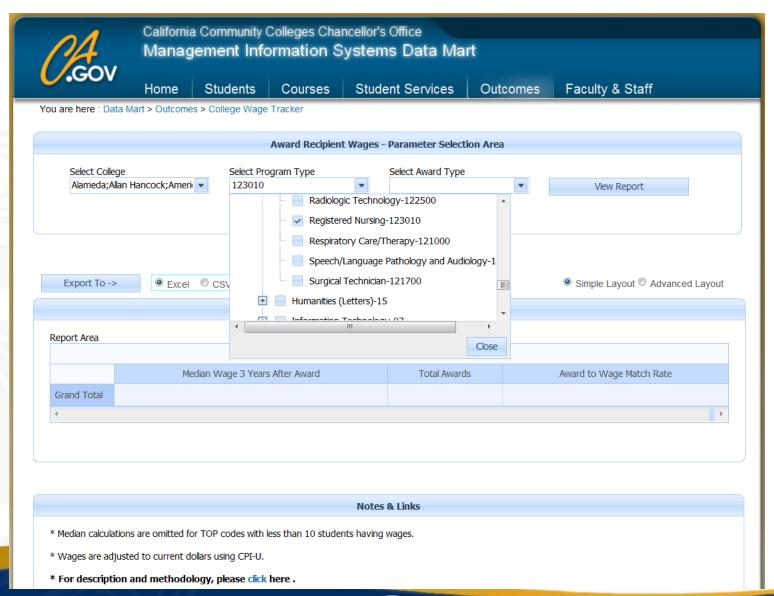
#### OR

 You can show regional wage differences for the same degree

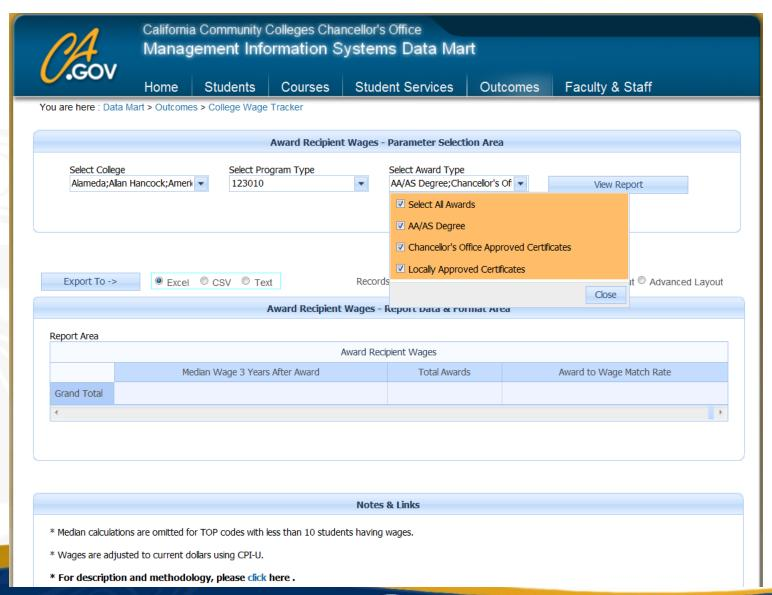
Select all colleges, one degree













еро	rt Ar	ea				
Award Recipient Wages						
Page	e 1 o	of 5 (232 items) 4 5 >				
Award Year 2000-2001 - 2007-2008						
			Median Wage 3 Years After Award	Total Awards	Award to Wage Match Rate	
<u> </u>	Allan	Hancock				
	=	Registered Nursing-123010				
		AA/AS Degree Recipient	\$65,781	107	85	
		Chancellor's Office Approved Certificates Recipient	\$68,617	98	85	
Ξ.	Ame	rican River				
	-	Registered Nursing-123010				
		AA/AS Degree Recipient	\$77,223	409	96	
Ξ.	Ante	lope Valley				
	=	Registered Nursing-123010				
		AA/AS Degree Recipient	\$64,844	385	89	
	Bake	ersfield				
	-	Registered Nursing-123010				
		AA/AS Degree Recipient	\$69,527	409	94	
	Butte	е				
	-	Registered Nursing-123010				
		AA/AS Degree Recipient	\$70,533	122	98	
	Cabr	illo				
		Registered Nursing-123010				
		AA/AS Degree Recipient	\$84,863	160	95	
	Cany					
	=	Registered Nursing-123010				
		AA/AS Degree Recipient	\$69,224	313	89	



#### But Wait...There's More!



#### Employment by Industry: NAICS Codes

#### 2012 NAICS Definition

T = Canadian, Mexican, and United States industries are comparable.

#### Search results for: 62 Number of records found: 92

- 62 Health Care and Social Assistance<sup>T</sup>
- 621 Ambulatory Health Care Services<sup>T</sup>
- 6211 Offices of Physicians<sup>T</sup>
- 62111 Offices of Physicians<sup>T</sup>
- 621111 Offices of Physicians (except Mental Health Specialists)
- 621112 Offices of Physicians, Mental Health Specialists
- 6212 Offices of Dentists<sup>T</sup>
- 62121 Offices of Dentists<sup>T</sup>
- 621210 Offices of Dentists
- 6213 Offices of Other Health Practitioners<sup>T</sup>
- 62131 Offices of Chiropractors<sup>T</sup>
- 621310 Offices of Chiropractors
- 62132 Offices of Optometrists<sup>T</sup>
- 621320 Offices of Optometrists



## AS in Rad. Tech: -2 Years, NAICS-2

Years	Industry	Median_Wage	N=	Percent
-2	Health Care/Social Assistance	\$13,692	193	27.7
-2	Retail Trade	12,622	85	12.2
-2	Food Service	7,918	73	10.5
-2	Administrative Support	3,365	43	6.2
-2	Other Services	11,505	26	3.7
-2	Educational Services	7,912	26	3.7
-2	Arts, Entertainment, Recreation	8,652	25	3.6
-2	Construction	6,721	23	3.3

# AS in Rad Tech: +5 Years, NAICS-2

Years	Industry	Median_Wage	N=	Percent
+5	Health Care/Social Assistance	\$69,687	689	83.8
+5	Educational Services	47,160	34	4.1
+5	Public Administration	70,438	34	4.1
+5	Administrative Support	10,053	18	2.2
+5	Professional, Scientific Svcs	29,100	17	2.1
+5	Other Services	12,533	7	0.9
+5	Food Service	13,394	4	0.5
+5	Retail Trade	14,850	3	0.4

# AS in Rad Tech: +5 Years, NAICS-5

Years	Industry	Median_Wage	N=	Percent
+5	General Medical/Surgical Hospitals	\$73,451	400	48.7
+5	Offices of Physicians	73,064	205	24.9
+5	Diagnostic Imaging Centers	32,668	43	5.2
+5	Executive/Legislative Offices	73,314	27	3.3
+5	Colleges and Universities	76,925	26	3.2
+5	Medical Laboratories	37,529	11	1.3
+5	Ambulatory Emergency Ctrs	9,217	6	0.7
+5	Outpatient Care Centers	55,090	4	0.5

#### **Good Uses**

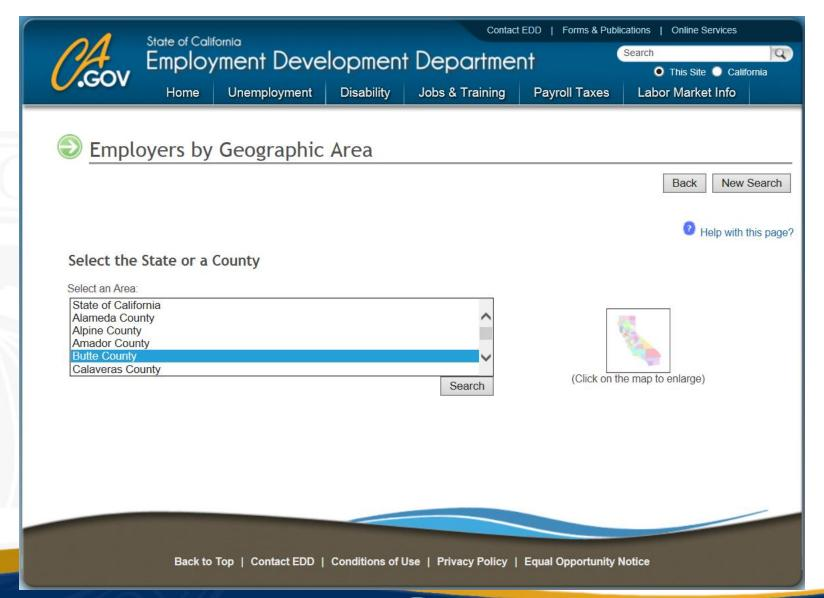
- Integrate into college Program Review cycle
- Make it a part of student "decision architecture" (program selection, counseling)
  - Its OK if students pick lower paying degrees...provided its full disclosure
- Use with local business/community advisement structures
- Evaluation of programmatic offerings (expansion, contraction, elimination)

#### **Nefarious Uses**

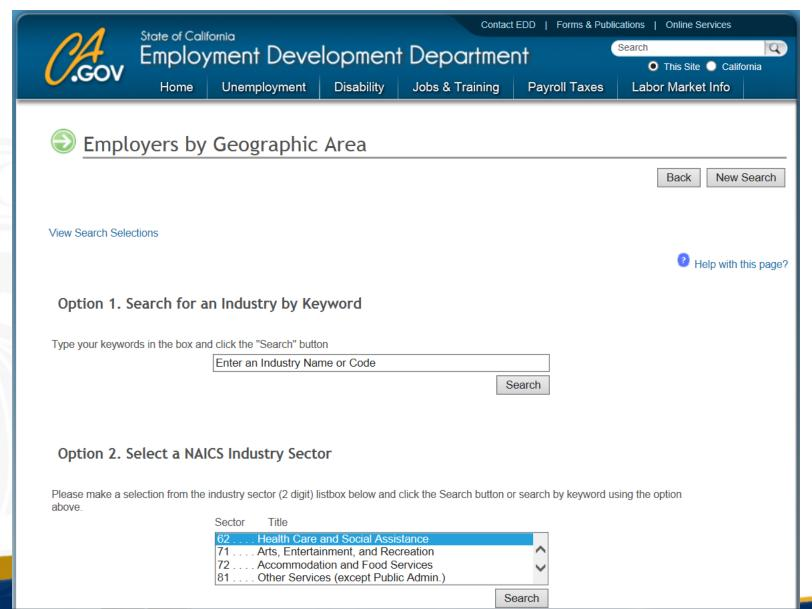
- Legislature: we'll fund (or provide finaid) for these programs, but not those
- Assuming lagging indicators of wage are leading indicators (aka Real Estate)
- Overpromotion of monetary outcome as the only outcome of value in higher ed

## Up Next: The Killer App

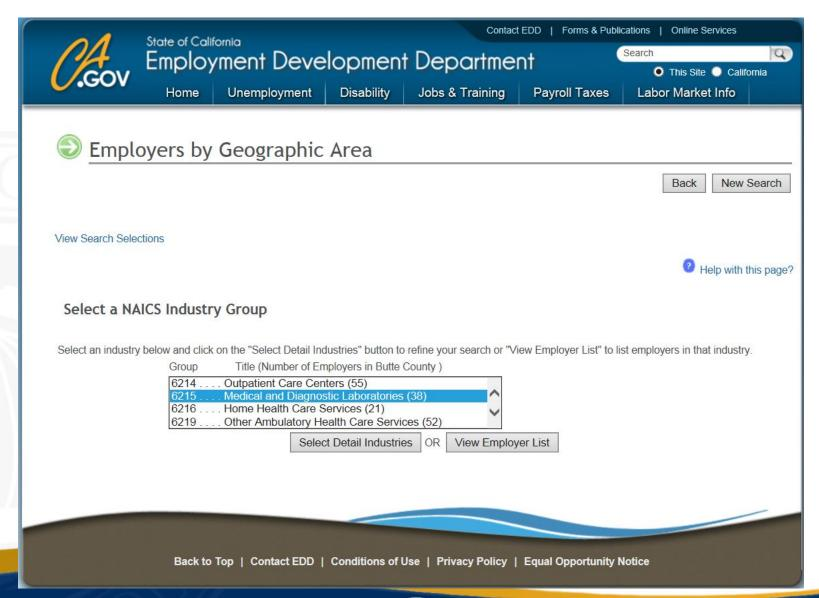
- Salary Surfer 2.0
  - Include Distribution of Industry
  - Customization of program selection options through common application
  - Mobile, Español versions
  - 25<sup>th</sup>, 50<sup>th</sup>, 75<sup>th</sup> percentile wages (maybe)
  - More linkages through EDD linked fields
    - Future job demand projections by county by NAICS code
    - List and contact info of all employers by county by NAICS code



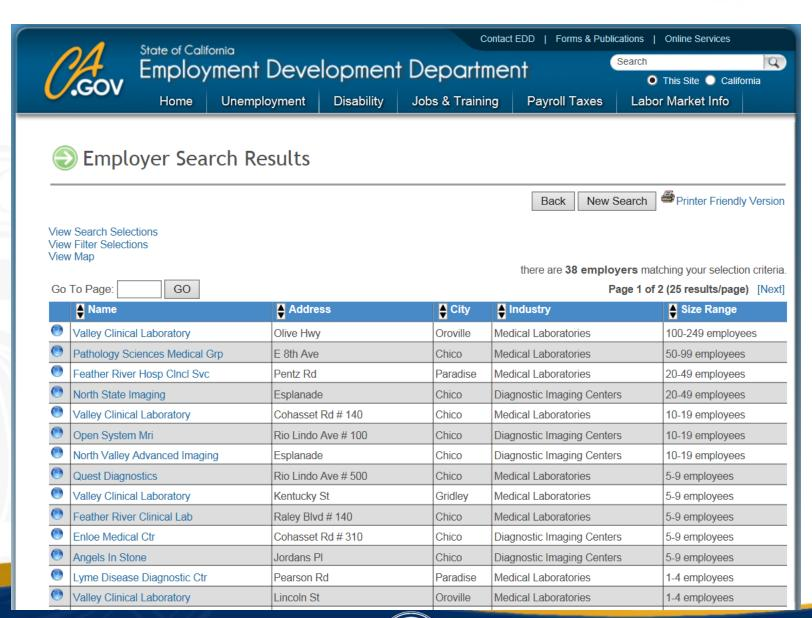




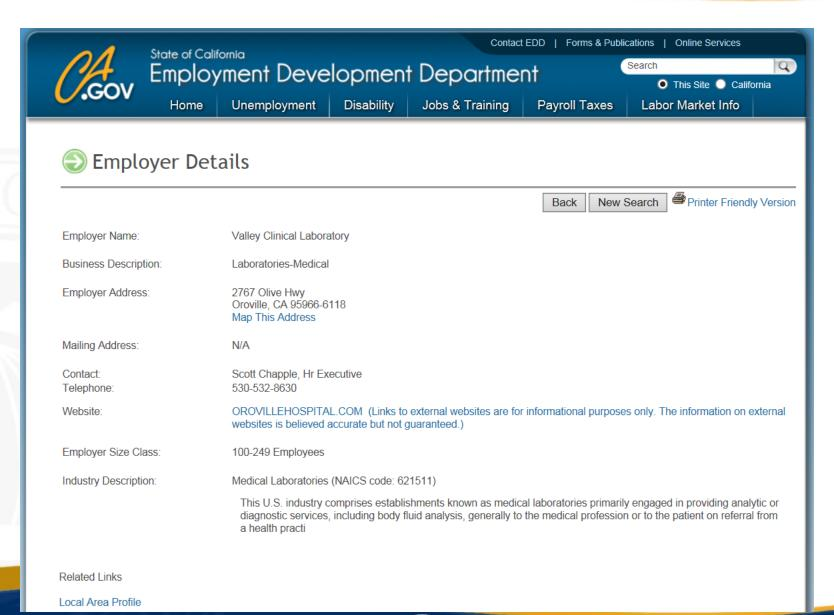














# Thank You!

